

300Mbps Wi-Fi Range Extender with AC Passthrough

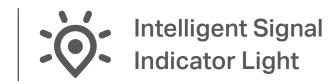
Stable Wi-Fi Extension



300Mbps Wireless Speed









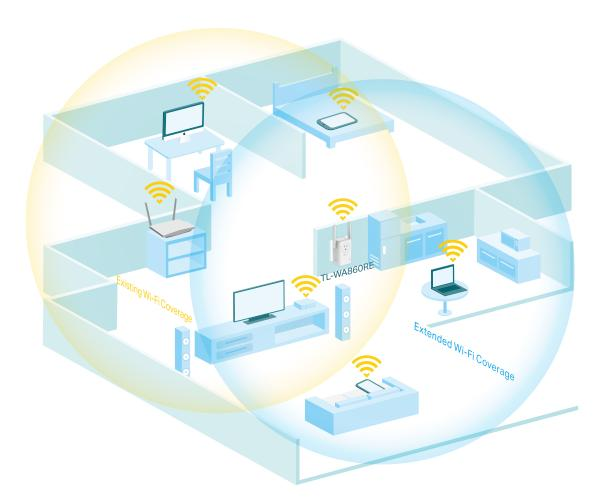
Highlights

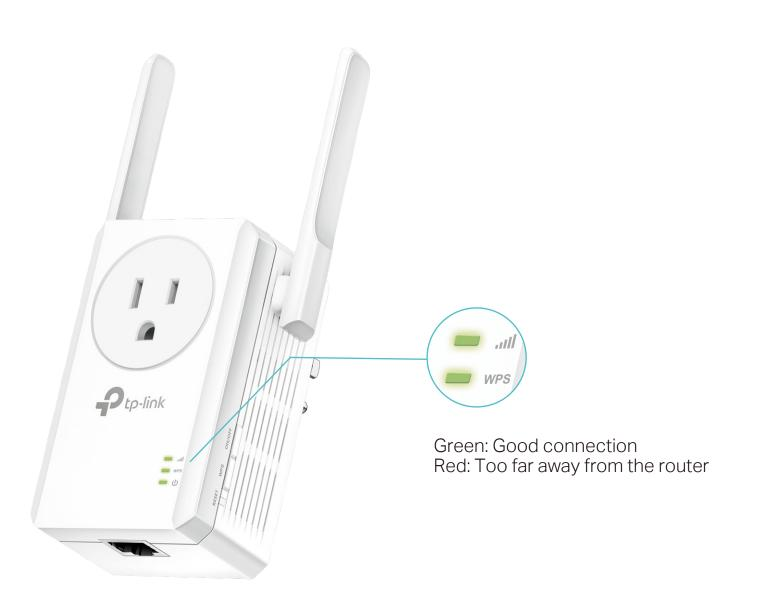
Extend the Range of Your Wi-Fi Network

The 300Mbps Wi-Fi Range Extender connects to your router wirelessly, strengthening and expanding its signal into areas it can't reach on its own, achieving speed of 300Mbps.

Perfect Location at a Glimpse


An Intelligent Signal range extender.






An Intelligent Signal light helps you quickly find the best location to install the

Features





Ease of Use

- Intuitive Web UI Ensures quick and simple installation without hassle
- Fast Encryption One-touch WPA wireless security encryption
 with the WPS button
- Hassle-free Management with Tether App Network management is made easy with the TP-Link Tether App, available on any Android or iOS device

Speed

- Ultimate Wireless Speed Wireless speed of up to 300Mbps
- Fast Ethernet Port Acts as a wireless adapter to connect wired devices

Reliability

- Reliable Connection External antennas for optimal Wi-Fi coverage and reliable wireless connections
- · Universal Compatibility Work with any Wi-Fi router

Specifications

Hardware

- Ethernet Port: 1 10/100Mbps RJ45 Port
- Button: Power On/Off Button, WPS Button, RESET Button
- · Antenna: 2 External Antennas
- Power Consumption: 3.64W
- Dimensions (L × W × H): 95×58×42mm



Wireless

- · Wireless Standards: IEEE 802.11b/g/n
- Frequency: 2.4GHz
- Signal Rate: 300Mbps
- Transmit Power: CE: <15dBm, FCC: <20dBm
- · Reception Sensitivity:
- 2.4GHz:
- 11g 54Mbps: -80dBm, 11n HT20: -79dBm
- 11n HT40: -75dBm
- Wireless Function: Enable/Disable Wireless Radio, Power Schedule, LED Control
- Wireless Security: 64/128-bit WEP, WPA/WPA-PSK2 encryptions



EXAMP For more information, please visit

https://www.tp-link.com/us/products/details/TL-WA860RE.html

or scan the QR code left

Specifications are subject to change without notice. TP-Link is a registered trademark of TP-Link Technologies Co., Ltd. Other brands and product names are trademarks or registered trademarks of their respective holders. Maximum wireless speed of up to 300Mbps is the theoretical data rate derived from IEEE standard 802.11 specifications. Actual data throughput and wireless coverage will vary due to network conditions and environmental factors including volume of network track, building materials and construction, network overhead, actual data throughput rate, and wireless coverage. TP-Link makes no express or implied representations or warranties about this product's compatibility with any future standards. 2.4GHz Performance Mode requires 256 QAM support on Wi-Fi client.

Others

System Requirements

Microsoft Windows 98SE, NT, 2000, XP, Vista™ or Windows 7, 8, 8.1, 10, MAC OS, NetWare, UNIX or Linux

Internet Explorer 11, Firefox 12.0, Chrome 20.0, Safari 4.0, or other Java-enabled browser

· Package Contents

300Mbps Wi-Fi Range Extender with AC Passthrough

Quick Installation Guide

www.tp-link.com

TP-Link 300Mps Wi-Fi Range Extender with AC Passthrough TL-WA860RE